

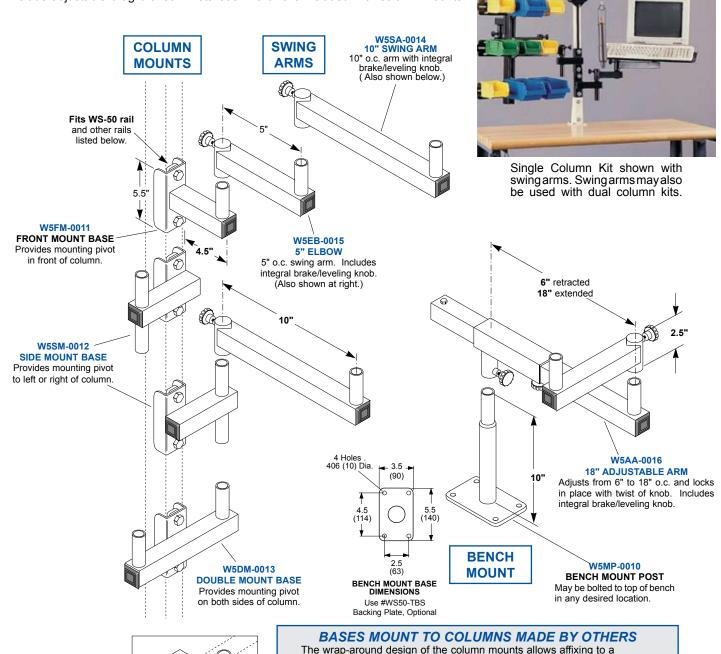
## **SWING ARMS**

## MAKE YOUR WORKPLACE USER FRIENDLY



Workplace Solutions

Swing arms. with a variety of attachments, can be added to existing workstations or benches. Column mounts clamp on any **W\$50** or similar column or rail. Bench mount can be bolted to any level surface. Arms, elbows and attachments slide together and can be adjusted to provide maximum worker efficiency...least worker strain. Black baked polyester finish (boards natural, beige or white as shown).Max capacity 30 lbs.(13.5 kg), arm alone or arm and elbow together. Use of three or more arms or elbows on one mount reduces capacity and is not recommended. Swing arms, elbows and attachments include adjustable drag brakes. Installation hardware included with column mounts.



**BRAND** 

Aeromotive

Bee-Line®

bewa<sup>®</sup> DuctoWire

### 13

W5SM-0030

RAIL MOUNT BASE
Provides mounting pivot

on horizontal rail

① This is a "construction" rail and does not provide a suitable surface for wheels.

variety of commonly used vertical support rails with dimensions similar to

**BRAND** 

Econoline

Kindorf<sup>®</sup>

Unistrut<sub>®</sub>

Wampfler@

**RAIL TYPE** 

B-905 P-1000, P-3000

24-100

WS50. WA50

our WS50 rail. The rails listed below will accept these mounting bases.

**RAIL TYPE** 

B-22 & B-24

See bewa

FC-CH2A

5400

@ German product design

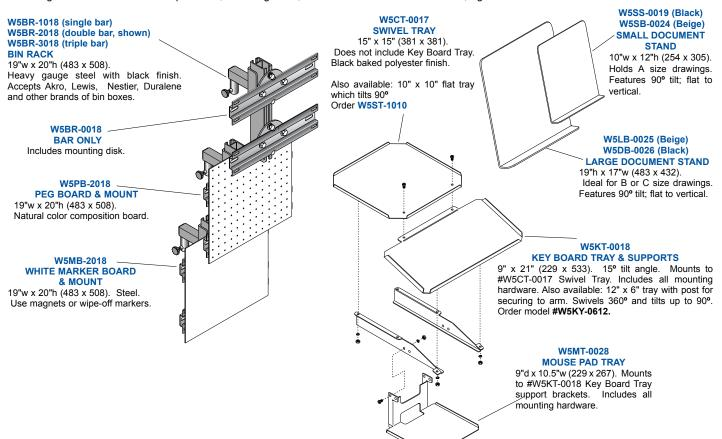


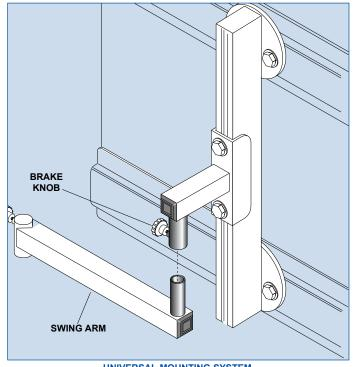
# ADD ACCESSORIES TO YOUR KIT

## MAKE YOUR WORKSTATIONS DO ALL THEY CAN DO

Workplace Solutions

Customize your workstations to fit the task and the worker. Attachments slide easily onto mounts or swing arms (previous page). Adjustable brake may be tightened to limit free movement. Frame available separately for holding your custom board. Components finished as shown below. All mounting hardware included. Complete kits, including arms, also available. See details below, right.





### UNIVERSAL MOUNTING SYSTEM

Attachments slide easily onto swing arm or base posts. No tools required. Knob locks attachment in place following adjustment.

### Kits-Include Base, Arms & Attachment


Easily fasten to vertical columns of Workstation. Each kit includes one 5" & one 10" arm plus mounting base and attachment shown. Rugged steel construction. All mounting hardware included.



Document Stand. 19" W x 17" H. 90° tilt, from flat to vertical.



Combo Computer, Keyboard & Mouse Tray. CPU tray 15" x 15"; Keyboard tray 9" x 21", tilts 20°. Mouse tray 9" D x 10.5" W.



Adjustable, See-thru Rack for Hanging Shelf Bins. 24" H x 18" W. (Accommodates Akro-Mils Akrobins™, as well as Gould Duralux™ bin boxes)

DESCRIPTION	MODEL NUMBER
Document Stand	W5DS-SAK
Adjustable Bin Rack	W5BB-SAK
Combo Computer & Keyboard Tray	W5CK-SAK